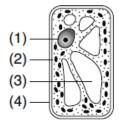
Name	Date Due

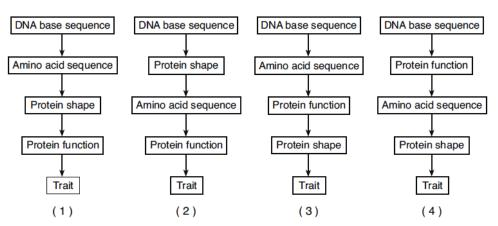
Living Environment: Comet 2010-2011

Part A Questions

- _____1. The human liver contains many specialized cells that secrete bile. Only these cells produce bile because
 - (1) different cells use different parts of the genetic information they contain
 - (2) cells can eliminate the genetic codes that they do not need
 - (3) all other cells in the body lack the genes needed for the production of bile
 - (4) these cells mutated during embryonic development
- _____2. Although identical twins inherit exact copies of the same genes, the twins may look and act differently from each other because
 - (1) a mutation took place in the gametes that produced the twins
 - (2) the expression of genes may be modified by environmental factors
 - (3) the expression of genes may be different in males and females
 - (4) a mutation took place in the zygote that produced the twins
- 3. Which cell structure contains information needed for protein synthesis?



_____4. Which sequence best represents the relationship between DNA and the traits of an organism?



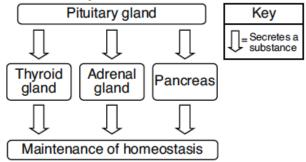
- _____5. Carbon dioxide makes up less than 1 percent of Earth's atmosphere, and oxygen makes up about 20 percent. These percentages are maintained most directly by
 - (1) respiration and photosynthesis
 - (2) the ozone shield
 - (3) synthesis and digestion
 - (4) energy recycling in ecosystems
- 6. In the leaf of a plant, guard cells help to
 - (1) destroy atmospheric pollutants when they enter the plant
 - (2) regulate oxygen and carbon dioxide levels
 - (3) transport excess glucose to the roots
 - (4) block harmful ultraviolet rays that can disrupt chlorophyll production

Name	Date Due

Living Environment: Comet 2010-2011

Part B-1 Questions

The diagram below illustrates some functions of the pituitary gland. The pituitary gland secretes substances that, in turn, cause other glands to secrete different substances.



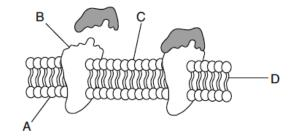
- 7. Which statement best describes events shown in the diagram?
 - (1) Secretions provide the energy needed for metabolism.
 - (2) The raw materials for the synthesis of secretions come from nitrogen.
 - (3) The secretions of all glands speed blood circulation in the body.
 - (4) Secretions help the body to respond to changes from the normal state

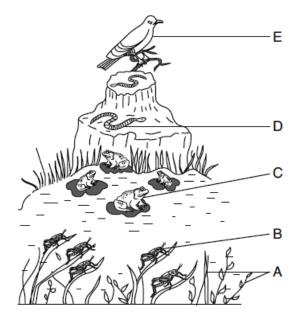
The diagram represents a portion of a cell membrane.

- _____8. Which structure may function in the recognition of chemical signals?
 - $(1) A \qquad (3) C$
 - (2) B (4) D

Base your answers to questions 9 and 10 on the diagram that represents an energy pyramid in a meadow ecosystem and on your knowledge of biology.

- _____9. Which species would have the largest amount of available energy in this ecosystem?
 - (1) A
- (3) C
- (2) B
- (4) E
- _____10. Which two organisms are carnivores?
 - (1) A and B
- (3) B and D
- (2) A and E
- (4) C and E





Name							_

Date Due						

Living Environment: Comet 2010-2011

Part B-2 Questions

Base your answers to questions 11 through 14 on the information below and on your knowledge of biology.

Yeast cells carry out the process of cellular respiration as shown in this equation.

$$C_6H_{12}O_6 \rightarrow 2C_2H_5OH + 2CO_2$$

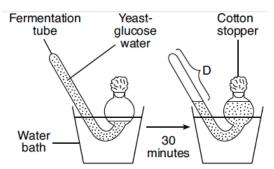
glucose ethyl carbon
alcohol dioxide

An investigation was carried out to determine the effect of temperature on the rate of cellular respiration in yeast. Five experimental groups, each containing five fermentation tubes, were set up. The fermentation tubes all contained the same amounts of water, glucose, and yeast. Each group of five tubes was placed in a water bath at a different temperature. After 30 minutes, the amount of gas produced (D) in each fermentation tube was measured in milliliters.

The average for each group was calculated. A sample setup and the data collected are shown below.

Average Amount of Gas Produced (D) After 30 Minutes at Various Temperatures

Group	Temperature (°C)	D (mL)
1	5	0
2	20	5
3	40	12
4	60	6
5	80	3



Directions (11 and 12): Using the information in the data table, construct a line graph on the grid below, following the directions below.

Average Amount of Gas Produced (mL)

- 11. Mark an appropriate scale on each labeled axis. [1]
- 12. Plot the data from the data table.

Surround each point

with a small circle, and

circle, and connect the points. [1]

Example: •

_____13. The maximum rate of cellular respiration in yeast occurred at which temperature?

(1) 5°C

(2) 20°C


(3) 40°C

(4) 60°C

_____14. Compared to the other tubes at the end of 30 minutes, the tubes in group 3 contained the

- (1) smallest amount of CO2
- (2) smallest amount of glucose
- (3) smallest amount of ethyl alcohol
- (4) same amounts of glucose, ethyl alcohol, and CO2

Average Amount of Gas Produced at Various Temperatures



Temperature (°C)

Name	Date Due
Regents Review Assignment #6-J09 Part C 0	Living Environment: Comet 2010-2011 Questions
sure to: • identify one human activity that could release • identify the chemical released by the activity [• state one effect the release of this chemical w	ms living 50 years from now. In your answer, be chemicals harmful to the environment [1] 1]
Dage your enginer to question 16 on the orticle	halow and an your knowledge of highery
	or windmills off beach ociated Press
source of off-shore wind power outside of Europ [LIPA] expects to choose a company to build an Atlantic Ocean off Jones Beach, The New York completion date are unknown. Energy generate percent of LIPA's total power use. They are expected to the complete of the complete	Times reported Sunday [May 2, 2004]. Cost and ed by the windmills would constitute about 2 pected to produce 100 to 140 megawatts, enough and residents oppose the windmills, which they fear
-Source: "Dem	nocrat and Chronicle", Rochester, NY 5/3/04
16. State <i>two</i> ways that the use of windmills to environment. [2]	produce energy would be beneficial to the
(1)	
(2)	

Living Environment: Comet 2010-2011

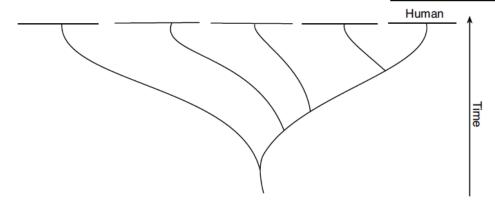
Part D Questions

17. The data table shows the number of amino acid differences in the hemoglobin molecules of several species compared with amino acids in the hemoglobin of humans.

Based on the information in the data table, write the names of the organisms from the table in their correct positions on the evolutionary tree below. [1]

Amino Acid Differences

Species	Number of Amino Acid Differences
human	0
frog	67
pig	10
gorilla	1
horse	26



18. Explain why comparing the vein patterns of several leaves is a less reliable means of determining the evolutionary relationship between two plants than using gel electrophoresis. [1]

Base your answers to questions 19 through 20 on the information and data table below and on your knowledge of biology.

During a laboratory activity, a group of students obtained the data shown at the right.

- 19. Which procedure would increase the validity of the conclusions drawn from the results of this experiment?
- (1) increasing the number of times the activity is repeated
- (2) changing the temperature in the room
- (3) decreasing the number of students participating in the activity
- (4) eliminating the rest period before the resting pulse rate is taken

Pulse Rate Before and After Exercise

Student Tested	Pulse Rate at Rest (beats/min)	Pulse Rate After Exercise (beats/min)
Α	70	97
В	74	106
С	83	120
D	60	91
E	78	122
Group Average		107

20. Calculate the group average for the resting pulse rate. Place your final answer in the space below. [1]

beats/min